EVER AND EVERTM

TYPE:

ACOUSTICAL SUSPENSION

PROJECT NAME:



Model	Length	Direct	Indirect	LED	Body Finish	Acoustical	Panel	Voltage/Dim
CL4500DI (Direct Only)	○ 02: 2' ○ 04: 4'	○5W/FT ○7W/FT	○5W/FT ○7W/FT	○30K (3000K)	○ 01: White ○ 02: Black	Panel See page 4	Fabric See page 5-8	○120V LTE Dim
OL4500DIIN (Direct + Indirect)	○ 06: 6' ○ 08: 8'	∩ 10W/FT ○ Empty		○35K (3500K)	○ 10: Grey			○ 120V 0-10V Dir
CL4500IN (Indirect Only)	○ 16: 16' ○ 24: 24'	0 17		○40K (4000K)				○277V 0-10V Dir

SPECIFICATIONS

Design

Slim profile pendant luminaire provides direct and or indirect lighting. Available as single modules or continous runs suitable for interior application where general lighting is required.

Construction

Body: Extruded aluminum profile with die-cast end caps. Diffuser: PMMA frosted acrylic.

Mounting: Stainless steel suspension cable, clear power cable and die-cast canopy.

Light Source

High efficiency Osram Duris®E5 JDSR (LM-80 tested) 3000K /3500K /4000K 85 cri typical (min>80CRI). Lumen maintenance: 70% of initial lumens at 100 000 hours (L70).

Optics

General lighting optics.

Electrical

High efficiency electronic power supply, rated 100 000 hours 120-277V. Luminaire is supplied standard with 2 circuits (except for 2ft unit)

Dimming

Optional power supply compatible with 0-10V, Hi-lume® BUS supply dimming. Supplied standard with 1 circuit only, but 2 circuits available upon request, with additional canopy.

Mounting

5' field adjustable suspension cable, to be Installed on a standard 4" junction box.

Finish

White RAL9003, black RAL9004 or gray RAL9006 The canopy is supplied white, other finishes available on demand.




SPECIFICATION SHEET

EVER AND EVERTM

TYPE:

ACOUSTICAL SUSPENSION

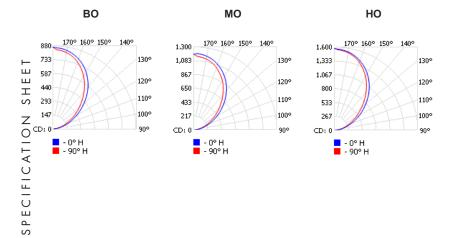
PROJECT NAME:



INDIRECT OUTPUT

	LOAD	30	00K
	W/ft	lm/ft	lm/W
Base output (BO)	5	510	102
Medium output (MO)	7.5	710	94
High output (HO)	10.5	935	89

3000K



MULTIPLIER TABLE

Color options	Multiplier
3000K - 85CRI	1
3500K - 85CRI	1,09
4000K - 85CRI	1,19



ACCESSORIES AND MISCELLANEOUS OPTIONS

ACCESSORIES (TO BE ORDERED SEPARATELY)

*for installation consult the instruction sheet

3637 - Accessory for T-Bar Mounting (White)
Kits of two anchors

Length	# Of kits needed		
Up to 8'	1		
8' to 24'	2		
25' to 40'	3		
41' to 56'	4		
57' to 72'	5		
73' to 88'	6		
89' to 104'	7		

INSTALLATION OPTIONS (INCLUDED)

Default option



The aircraft cable suspension and clear power cable terminate at the canopy.

Alternate option



The aircraft cable suspension terminates in the ceiling while the clear power cable and the canopy cover can be located independently

Frosted Diffuser

Made of extruded PMMA acrylic with a proprietary frosting technique. The frosted diffuser is intended to be used in Direct, Indirect or Direct/Indirect lighting distributions for both the Pendant and Ever & Ever wall to ensure the desired halo lighting effect.



EVER AND EVERTM

ACOUSTICAL SUSPENSION

TYPE:

PROJECT NAME:

Acoustical Panel Options

Squares



Rectangles








78.7x47.2x2

MODEL	LP5-R-120.60	LP5-R-160.80	LP5-R-180.100	LP5-R-200.120
CM	120x60x5	160x80x5	180x100x5	200x120x5
INCHES	47.2x23.6x2	63x31.5x2	70.9x39.4x2	78.7x47.2x2

Circles

MODEL	LP5-C-60	LP5-C-80	LP5-C-100	LP5-C-120
CM	Ø60x5	Ø80x5	Ø100x5	Ø120x5
INCHES	Ø23.6x2	Ø31.5x2	Ø39.4x2	Ø47.2x2

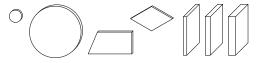
Ellipses



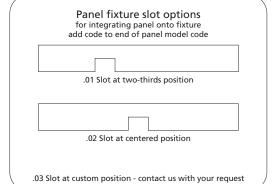
70.9x39.4x2

further shapes, sizes and thickness available on request

63x31.5x2



Standard seam Other seam options Two-colored panel available on request



MODEL

INCHES

47.2x31.5x2

PET (polyethylene terephthalate) Fabric Color Options 60% from recycled materials

