
LINIATM LINE

TYPE:

CEILING

PROJECT NAME:




SPECIFICATION SHEET



TYPE:

CEILING

PROJECT NAME:





The Linia luminaire family is a fusion of design and functionality. Characteristic of the Linia luminaires is their innovative design, where a light tube enclosed in a tube serves as the main light diffusing element. This solution provides extraordinary uniformity and softness of light, eliminating shadow effects. From single tubes to their multiplication, the possibilities are practically limitless. As a result, unique lighting compositions can be created that not only illuminate the room but also serve as a decorative element, adding character and depth to the space.

Finish options:

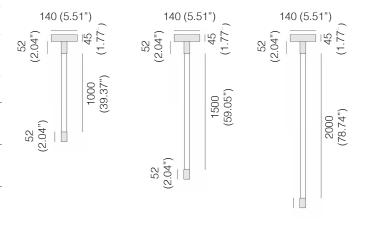
White, Black, Gold, Grey



Light Source: LED

Electrical: High efficiency electronic power supply, rated 50,000 hours 120V-277V

1000mm 947 lm 16W 1500mm Lum. flux of light source [lm] 1421 lm 24W 2000mm 1894 lm 32W



ORDERING INFO

SHEET

SPECIFICATION

| | - | - | - |
|-------------------------|----------------|-------------|-------------------|
| Model (Order Code) | Finish Options | LED | Dimming Options |
| ◯ L59M0085.1 1000mm 16W | O1: White | ○27: 2700K | ◯ 120V LTE |
| ○ L59M0085.0 1500mm 24W | ○ 02: Black | ○30: 3000K | ○ 120V-277V 0-10V |
| ○ L59M0085.2 2000mm 32W | O4: Gold | ○ 40: 4000K | |
| | ○ 03: Grey | | _ |



