# $COTTON^{TM}$


#### **TYPE:**

SUSPENSION - CUSTOM CONFIGURATION

**PROJECT NAME:** 







Declined in hanging and ceiling versions Cotton system completes the series and, together with the many variants as a finished suspension, allows its installation in different contexts and environments, adapting to any system and lighting needs. The wide choice of one-, two-, three-, and four-light modules with different configurations and orientations lets your imagination run wild, free to create a space as you imagine it. Fixture always equipped with highefficiency LED light source and related driver and available in white, black and bronze colors. The degree of protection against the penetration of dust, solids and liquids is IP40.

Light Source: 9W / 18W / 27W / 36W

**CCT:** 3000K

**IP:** 40

#### Mounting:

Supplied with 80" (2000mm) long suspension aircraft cable (standard) and canopy. To be installed on a standard 4" octogonal junction box.

Custom cable length on request (Please specify).

#### Finish:

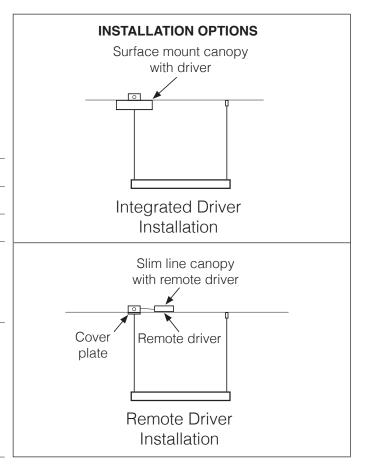


08 BLACK

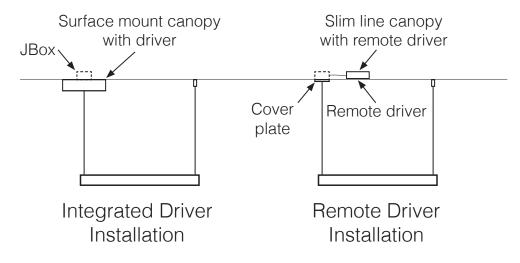


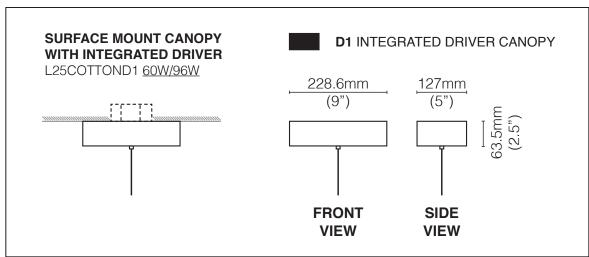
WHITE

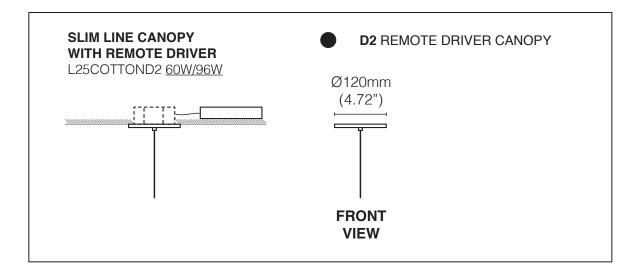
**BRONZE** 



## **INSTALLATION OPTIONS**





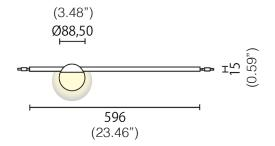


#### **PROJECT NAME:**

#### **COTTON SINGLE DOWN**

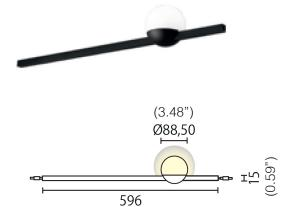
L25A24-622.30





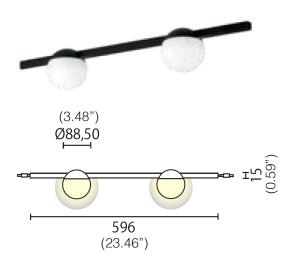
# **COTTON SINGLE UP**

L25A24-621.30



#### **COTTON DOUBLE DOWN**

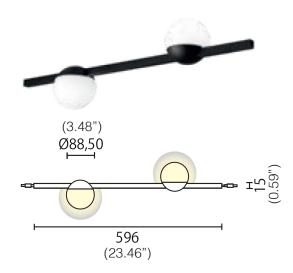
L25A24-622.2.30



### **COTTON DOUBLE UP&DOWN**

(23.46")

L25A24-623.2.30



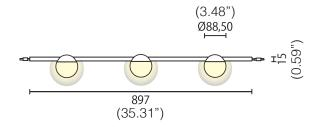
	Light Source [W]	Lum. flux of light source [lm] (3000K)	Code
Cotton Single Down	9W	1000lm	L25A24-622.30
Cotton Single Up	9W	1000lm	L25A24-621.30
Cotton Double Down	18W	2000lm	L25A24-622.2.30
Cotton Double Up & Down	18W	2000lm	L25A24-622.2.30

#### **PROJECT NAME:**

#### **COTTON TRIPLE DOWN**

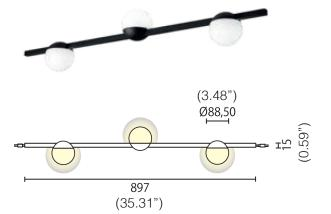
L25A24-622.3.30





#### **COTTON TRIPLE UP&DOWN**

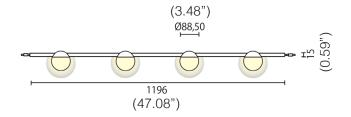
L25A24-623.3.30



#### **COTTON QUAD DOWN**

L25A24-622.4.30

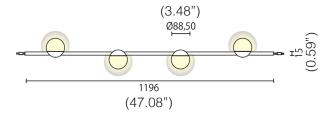




#### **COTTON QUAD UP&DOWN**

L25A24-623.4.30

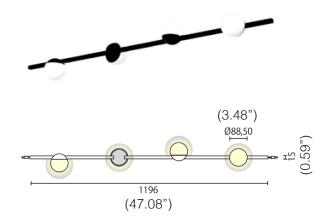




	Light Source [W]	Lum. flux of light source [lm] (3000K)	Code
Cotton Triple Down	27W	3000lm	L25A24-622.3.30
Cotton Triple Up & Down	27W	3000lm	L25A24-623.3.30
Cotton Quad Down	36W	4000lm	L25A24-622.4.30
Cotton Quad Up & Down	36W	4000lm	L25A24-623.4.30

#### **COTTON QUAD FOURSIDES**

L25A24-624.4.30



**EMPTY PROFILE 600** 

L25A24-600.060

### **EMPTY PROFILE 900**

L25A24-600.090

#### **EMPTY PROFILE 1200**

L25A24-600.120



Empty profile 600 mm (23.62")



Empty profile 900 mm (53.43")



Empty profile 1200 mm (47.24")

	Light Source [W]	Lum. flux of light source [lm] (3000K)	Code
Cotton Quad Up & Down	36W	4000lm	L25A24-624.4.30
Cotton Empty Profile 600	-	-	L25A24-600.060
Cotton Empty Profile 900	-	-	L25A24-600.090
Cotton Empty Profile 1200	-	-	L25A24-600.120



#### **PROJECT NAME:**

#### **ENDCAP WITH POWER FEED CABLE**

L25A24-104A



End cap for power cable and suspension cable.

# **ENDCAP** L25A24-115



End cap for suspension cable.

#### LINEAR JOINT WITH POWER FEED CABLE

L25A24-106A



Electrified linear joint for power cable and suspension cable.

# COTTON LINEAR JOINT NON-ELECTRIFIED

L25A24-106-N



Non-Electrified linear joint for suspension cable.

# COTTON LINEAR JOINT ELECTRIFIED

L25A24-106



Electrified linear joint for suspension cable.



			Code
Cotton End Cap with power feed	-	-	L25A24-104A
Cotton End Cap	-	-	L25A24-115
Cotton Linear Joint with power feed	-	-	L25A24-106A
Cotton Linear Joint (Electrified)	-	-	L25A24-106
Cotton Linear Joint (Non-electrified)	-	-	L25A24-106-N

#### 90° JOINT WITH POWER FEED CABLE

L25A24-109A



Electrified 90° joint for power cable and suspension cable.

#### **COTTON 90° JOINT ELECTRIFIED**

L25A24-109



Electrified 90° joint for suspension cable.

#### **COTTON 90° JOINT NON-ELECTRIFIED**

L25A24-109-N




Non-Electrified 90° joint for suspension cable.


- 			Code
Cotton 90° Joint with power feed	-	-	L25A24-109A
Cotton 90° Joint Electrifed	-	-	L25A24-109
Cotton 90° Joint Non-electrified	-	-	L25A24-109-N




# **COTTON DECORATIVE WAND 125mm (4.92")**



# **COTTON DECORATIVE WAND 10mm (0.39")**

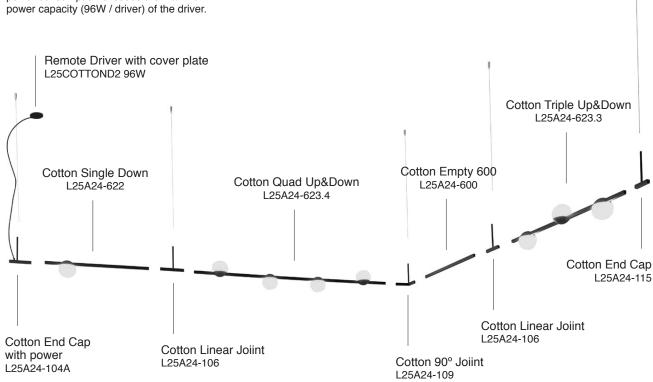


Decorative wand in two sizes included with each accessory, interchangeable during installation.



## **SYSTEM EXAMPLE**

A new feed-drop is necessary every time power consumption exceeds the maximum power capacity (96W / driver) of the driver.





# COTTONTM

**TYPE:** 

SUSPENSION - CUSTOM CONFIGURATION

**PROJECT NAME:** 

CONFIGURATION SHEET					
The Cotton system can be designed in multiple configurations by using the different modules.  Please use the modules to create your own unique preliminary design, and submit to Luminart for engineering and quotation.					
Please use the modules to create y	our own unique preliminary design	i, and submit to cuminant for engineering and quotation.			

# $COTTON^{TM}$

#### **TYPE:**

# SUSPENSION - CUSTOM CONFIGURATION

#### **PROJECT NAME:**

ORDERING INF	<b>-</b> 0			
	-			
LED	Dimming Optio	ns		
○ 30: 3000K	○ 120V LTE			
O 00. 00001K	120-277V 0-10V	(TI)		
	○ 120-277 V 0-10 V			
		Intertek		
	-		-	
0	order Code	Finish	Quantity	_
	_		_	
				_
	-		-	
				_
	_		-	
				_
	-		-	
	·			_
	-		-	
				_
	_		_	
				_
	-		-	
				_
	_		-	
				_
	-		-	
				_
	-			_
	-		-	
				_
	-		-	
		<u> </u>		
	-		-	
	·-			_
	-			_
				_
	-		-	
				_
	-		-	
				_